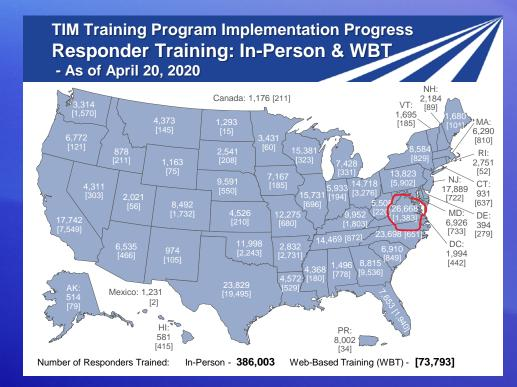
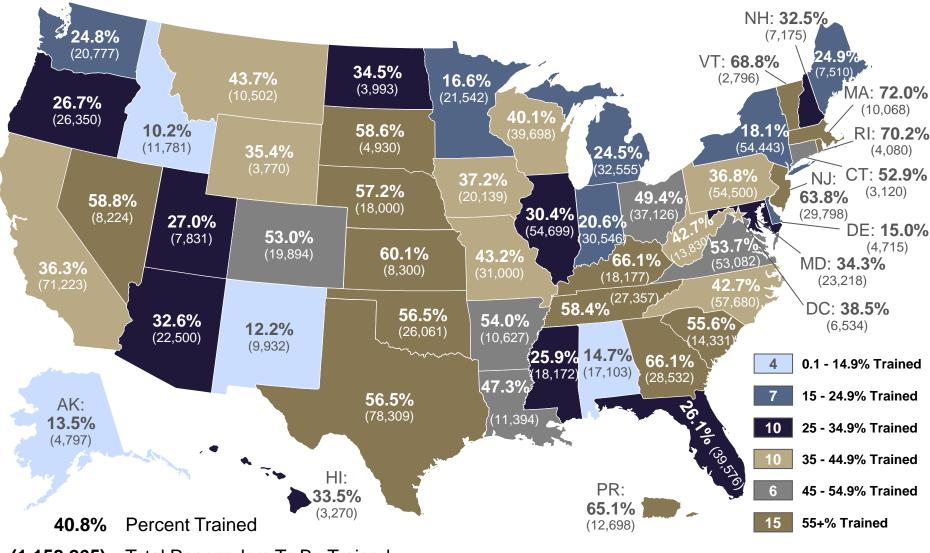
Training and Performance Measures Update

First Sergeant Michele R. Ticho May 27, 2020

Responder Training: In-Person & Web-based



TIM Training Program Implementation Progress Percent Trained – Goal of 45% - As of April 20, 2020



(1,158,265) Total Responders To Be Trained

Virginia TIMs/DMV/TREDS Partnership

Lane and Scene Clearance Data Collection

Virginia State Police

Valor

Lane Clearance Definition

Lane Clearance is defined as:

- The removal of all crash related obstructions from the travel portion of the roadway.
 - Moving vehicle to the emergency shoulder
 - Clearing crash related debris
 - Repair to damaged roadway

Virginia State Police



Valor

Scene Clearance Definition

Scene Clearance is defined as:

- The removal of all crash related activity from the entire roadway on which the crash occurred
 - Crash investigation is complete and all vehicles removed
 - Moving the investigation to a secondary location not directly affecting the normal flow of traffic

Valor

- **o Business Parking Lot**
- Non emergency shoulders

Virginia State Police



Crashes Including Clearance Data - VSP

- VSP investigated 35,710 reportable crashes
- Lane and scene clearance information provided for 27,326 crashes, a 16% decrease in clearance information compared to 2018

	2019 Crash Totals			
	All	With Clearance	% of Total	
Division 1 (Richmond)	5,909	5,268	89%	
Division 2 (Culpeper)	4,814	4,071	85%	
Division 3 (Appomattox)	3,776	2,814	75%	
Division 4 (Wytheville)	3,419	2,928	86%	
Division 5 (Chesapeake)	6,134	4,803	78%	
Division 6 (Salem)	4,941	3,806	77%	
Division 7 (Fairfax)	6,717	3,636	54%	
All VSP	35,710	27,326	77%	

Data from 1/1/19 to 11/20/19 compared to 1/1/18 to 11/10/18

Virginia State Police

Valor

Service

Crashes Including Clearance Data – Local Agencies

Local Police Agencies

- 249 local police agencies investigated 82,695 traffic crashes
- Lane and scene clearance information provided for 18,053 of these crashes (22%), a 3% decrease in reporting from 2018.

Data from 1/1/19 to 11/20/19

Virginia State Police



Valor

Averages for Lane/Scene Clearance Data - VSP

- Average lane clearance time: 53 minutes a 9 minute decrease from 2018
- Average scene clearance time: 1 hour, 39 minutes a 6 minute decrease from 2018

	Lane Clearance	Scene Clearance	Lane to Scene Clearance
	Average	Average	Average
Division 1 (Richmond)	00:51	01:29	00:37
Division 2 (Culpeper)	00:55	01:39	00:43
Division 3 (Appomattox)	00:56	01:26	00:29
Division 4 (Wytheville)	01:03	01:43	00:39
Division 5 (Chesapeake)	00:52	01:27	00:35
Division 6 (Salem)	00:59	01:42	00:42
Division 7 (Fairfax)	00:35	01:26	00:50
All VSP	00:53	01:33	00:39

Data from 1/1/19 to 11/20/19 compared to 1/1/18 to 11/20/18

Virginia State Police



Valor

Lane and Scene Clearance by Time of Day

Difference in lane clearance time and scene clearance time based on time of day

	Crash Time		Crash Time	
	(6:00 am to 5:59 pm)		(6:00 pm to 5:59 am)	
	Lane Clearance	Scene Clearance	Lane Clearance	Scene Clearance
Division 1	0:39	1:25	0:35	1:40
Division 2	0:43	1:42	0:43	1:33
Division 3	0:29	1:21	0:31	1:37
Division 4	0:34	1:28	0:50	2:12
Division 5	0:37	1:23	0:32	1:38
Division 6	0:41	1:37	0:47	1:54
Division 7	0:52	1:24	0:48	1:32
All VSP	0:40	1:29	0:40	1:43

Data from 1/1/19 to 11/20/19

Valor

Service

Pride

Virginia State Police



Scene Clearance Times by Road Type

On average, it took law enforcement 14 minutes longer to clear the scene for non-interstate vs. interstate crashes.

	Interstate	Non-Interstate
Division 1	1:25	1:36
Division 2	1:32	1:43
Division 3	1:17	1:28
Division 4	1:30	1:47
Division 5	1:21	1:41
Division 6	1:27	1:47
Division 7	1:27	1:16
	4-00	1-10
All VSP	1:26	1:40

Data from 1/1/19 to 1/20/19

Valor

Service

Pride

Virginia State Police



Secondary Crash Data Collection VSP

Virginia State Police

Valor

Service

Secondary Crash Definition

Defined as:

- Directly related to traffic backup "queue"
- From a previous crash
 - NOT debris or other highway incident
- On the same roadway
 - Not secondary roadways or detours
- In either direction

Virginia State Police



Valor

Secondary Crashes by VSP Division

	Seconda	ary Crashes	Total Crashes	% of Total
Division 1	104	(100/107)	6,261	1.7%
Division 2	42	(41/52)	5,080	0.8%
Division 3	36	(35/23)	4,039	0.9%
Division 4	21	(24/26)	3,665	0.6%
Division 5	66	(100/93)	6,594	1.0%
Division 6	34	(48/42)	5,235	0.6%
Division 7	52	(51/43)	7,270	0.7%
All VSP	355	(386)	38,144	0.9%

Data from 1/1/19 to 11/20/19

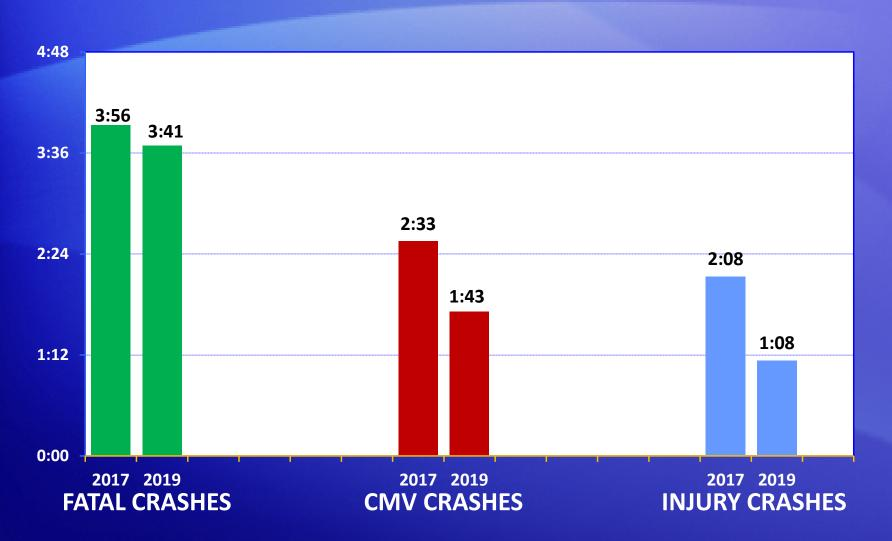
Virginia State Police



Valor

Service

Scene Clearance Times by Type of Crash – VSP 2017 - 2019

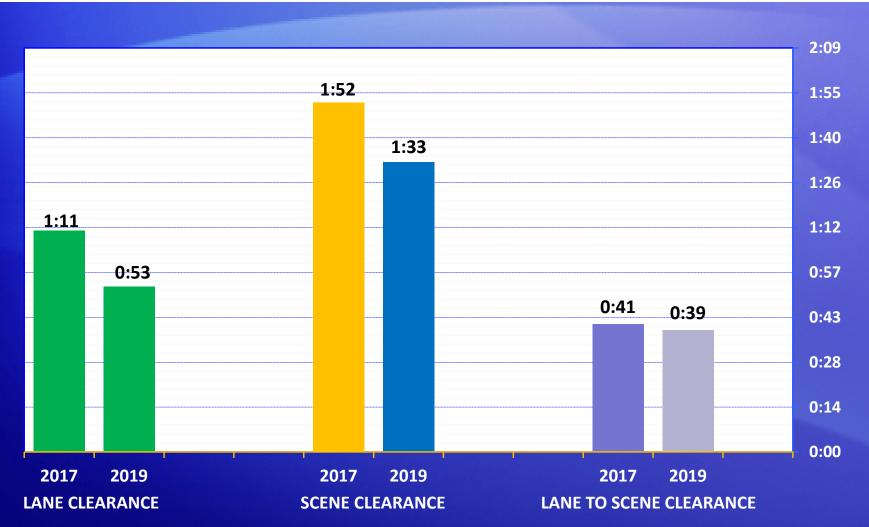


Virginia State Police Ser

Service



Average Lane & Scene Clearance Times – VSP 2017 - 2019

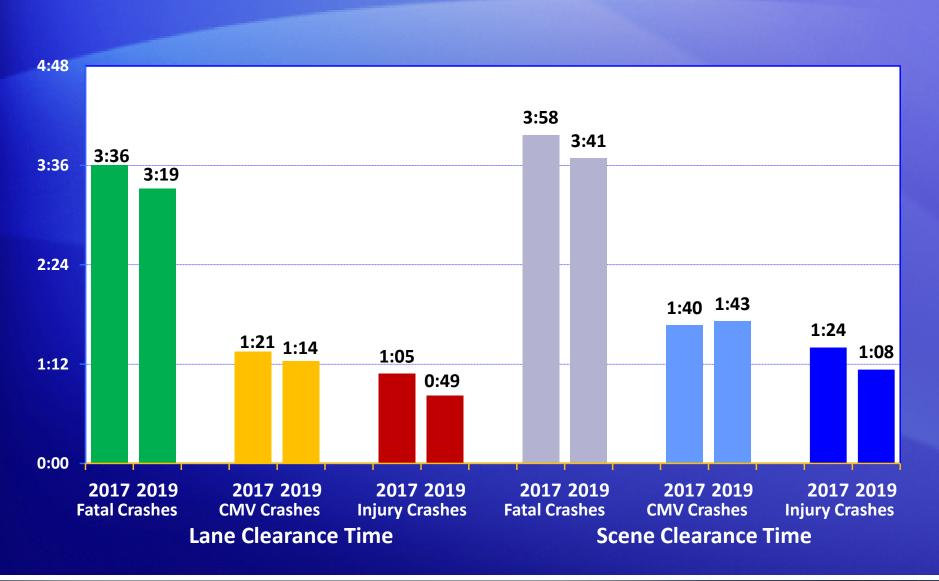


Virginia State Police

Valor Service



Average Lane & Scene Clearance Times – Locals 2017 - 2019



Virginia State Police

Service

Pride

Valor



QUESTIONS OR COMMENTS

Virginia State Police

Valor Service

